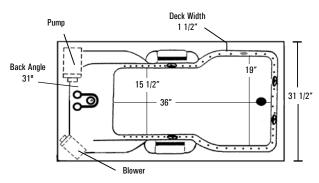



# LUXEAIR 27

# LUXEAIR SERIES MODEL # AI27LUX6032



No alternate pump/blower locations available.

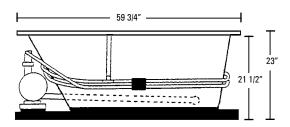


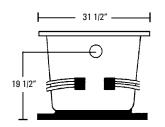














# SPECIFICATIONS:

### **GENERAL SPECIFICATIONS:**

59 3/4" x 31 1/2" x 23" **Tub Size** 

152 cm x 80 cm x 58 cm

**Bathing Well** 36" long

19" wide

21" interior depth Shipping Weight 224 lbs. / 102 kg **Tub Weight Filled** 701 lbs. / 318 kg Weight with Equipment 161 lbs. / 73 kg Gallons to Overflow 65 gal. / 246 L Gallons to Operate 46 gal. / 174 L

**ELECTRICAL SPECIFICATIONS:** 

1.75 HP; 12 AMP; 110V Pump 1.5 kW; 12.5 AMP; 110V Inline Heater Requirement 1-15 AMP 2 pole, separate circuit

required protected with Class A GFCI

1 HP; 10.5 AMP; 110V Blower

1-15 AMP 1 pole, separate circuit Requirement

required protected with Class A GFCI

This whirlpool will need to be hard wired to the breaker box. Three outlets will be supplied on the whirlpool.

#### STANDARD EQUIPMENT:

#### 7 Hydrotherapy Jets including:

- 4 Full Size Pressure-Flo Hydrotherapy Jets
- 2 StressEaz Neck & Shoulder Therapy Jets
- 1 Recessed Rotary Massage Jet

#### Air Bath System:

- 47 Air Jets
- 1 HP Variable Speed Air Blower with 20-Minute Timer
- Electronic Control Panel
- 3 Massage Settings: Constant, Wave and Pulse
- Automatic Purge and Dry Cycle
- 600 Watt Air Heating System

#### **Aquatic Quality Features:**

- 1.75 HP Run-Dry Pump with 20-Minute Timer
- 1.5 kW Inline Maintenance Heater
- "Quiet Pad" Anti-Vibration Pump Mount for Quiet Pump Operation
- 2 Color Matched Grab Bars
- 2 Arm Rests
- Slip Resistant Floor
- Pre-leveled ABS Support Base
- Heat-bent Rigid PVC Piping for Optimum Sanitary Conditions
- Durable, Easy to Clean, Lucite® Cast Acrylic Surface
- Available in 8 Standard No-Charge Colors

#### **UL & IAPMO Listed, Factory Tested**

**Limited Lifetime Warranty** 

- **OPTIONAL EQUIPMENT:** Chromatherapy LED Lighting
- Comfort Pillow Oval or Rectangle
- Jet Finish
  - Chrome, Polished Brass, Gold, Polished Nickel or Satin Nickel
- · Grab Bar
  - White, Biscuit, Chrome, Polished Brass, Gold, Polished Nickel, Satin Nickel or Oil Rubbed Bronze
- · Lift & Turn Waste and Overflow
  - Chrome, Polished Brass, Gold, Polished Nickel, Satin Nickel or Oil Rubbed Bronze
- Cable Drive Waste and Overflow
  - Chrome, Polished Brass, Gold, Polished Nickel, Satin Nickel, Oil Rubbed Bronze or Color Matched (Bone, White and Biscuit Only)
- · Hand Held Jet Chrome or Polished Brass
- Factory Installed Rigid ABS Tile Flange
- Color Matched Acrylic Skirt
- Premium Colors

All acrylic colors featured by Aquatic match the industry's leading fixture manufacturers.

## Fax-On-Demand **Document # 1211**



The manufacturer accepts a 1/4" variance. There are variations on each tub and specifications are subject to change as we improve upon our product as required. The dimensions needed for site preparation www.aquaticwhirlpools.com 800.555.5324 and structure building should be measured from the tub; Aquatic Industries, Inc. assumes no responsibility for preparatory work,